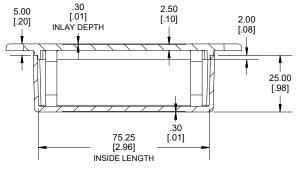
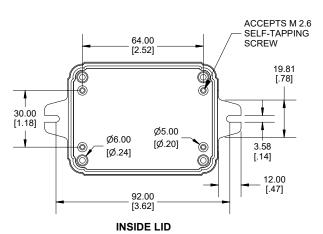
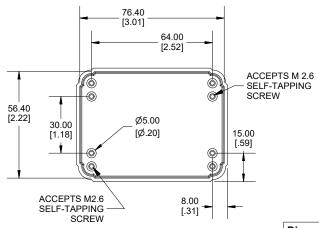


SECTION A-A END VIEW



SECTION B-B SIDE VIEW





**INSIDE BOX** 

Dimensions: mm [inches] Enclosures can be Factory Modified (Milling, Drilling, Printing etc.) Contact Factory (modshop@hammfg.com) for quotes Solid models of this enclosure available in .stp or .x\_t (Part number and text placement/orientation on our products are subject to change, we do not recommend using them as a locating reference for modification purposes)

## NOTE

Purchased assembly includes box, lid, 4 PCB screws, and 4 Lid screws.

Recommended Torque: (43-50) Ozf.in / (30-35) cN.m

| RL Enclosure                                  |           |
|---|-----------|
|   | RL6105F   |
| General Purpose ABS Black (UL94 HB)           | RL6105FBK |
| ACCESSORIES                                   |           |
| Lid Screw (M2.6 X 18mm Self-tapping) (50 Pkg) |           |
| PCB Screw (M2.6 X 6mm Self-tapping) (50 Pkg)  | SC519-50  |



24.03.2022